
Online Membership Guide

Step 1: Log in to your City of Peterborough account.

If you're not sure what your login is, or you need your login to be activated, please contact the Gallery by calling us at 705-743-9179, or email us at gallery@agp.on.ca and we will set it up for you.

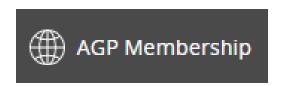
Please Note: creating a new account is only recommended if you have never purchased an AGP membership, registered for a camp or workshop, or used any City of Peterborough online services.

If you would like to **renew** your membership, click the circular icon on your membership visible on the "My Info" tab.



Step 2: To Purchase a new membership:

Navigate to the tab titled "AGP Membership." This will take you to a screen that lists all available membership levels for online purchase.

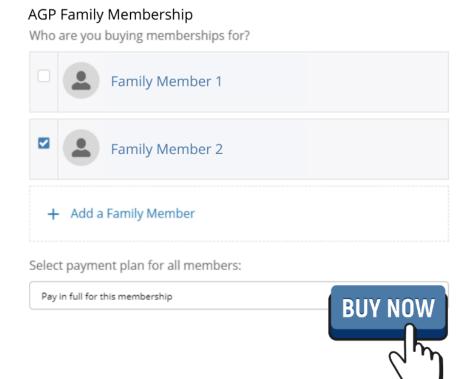


Step 3: Select the membership that you would like to purchase from the available options.



Step 4: For Family Memberships, you can now select the family members you would like to add from the list of people connected to your account. You can make changes to this list at any time by visiting the "My Info" tab and selecting "Add Family Member" at the top of the screen.

Select "Buy Now" at the bottom of the page to continue to checkout.



Step 5: Now you can check out!

Enter your information and select "Place My Order" at the bottom of the screen to complete your transaction.

You will receive an email shortly after, confirming your purchase, and your new membership card will be mailed to you in the coming month!

Please Note: The email you receive will come from a City of Peterborough email address and sometimes can end up in your spam folder.

